EXTERIOR FINISHES

STANDARD VINYL SIDING

With meticulous attention to profile design, colour and texture, Gentek vinyl siding marries the classic elegance of handcrafted wood siding with the easy-care properties of premium vinyl. It's a perfect balance of style and substance makes vinyl siding an excellent selection for your home.



UPGRADE VINYL SIDING

With quiet sophistication, Sequoia Select offers a substantial departure from ordinary vinyl siding. This versatile collection features elegant, classic hues as well as distinctive variegated colors with intertwining earth tones - for a

richness and warmth no other siding can match. Masterfully crafted with attention to every detail, this performance-engineered home exterior will meet your every expectation for outstanding beauty, enduring protection, easy upkeep and lasting value.








Box 131 Stubb Ross Road Lethbridge, AB T4K 17N Ph: 403-328-7731 www.sriregent-northland.ca

Note: materials shown here may change without notice. Colours in this publication may not be accurate. Refer to actual samples for correct colour match.

CEMENT BOARD SIDING

Traditional and timeless. Sleek and strong. HardiePlank® lap siding is not just our best-selling product—it's the most popular brand of siding in North America, protecting and beautifying more homes from coast to coast. All

styles are Engineered for Climate® and come primed, or with baked-on ColorPlus® Technology. (NOTE: availability of colors is dependent on supplier)






Box 131 Stubb Ross Road Lethbridge, AB T4K 17N Ph: 403-328-7731 www.sriregent-northland.ca **Note:** materials shown here may change without notice. Colours in this publication may not be accurate. Refer to actual samples for correct colour match.

EXTERIOR TRIM

Vinyl Shutter & Painted Trim Colours




The trim colors shown below are all available for shutters, and painted Smart Start trim or optional Smart Start fascia.



METAL FASCIA and SOFFIT

Metal Fascia is available in all the colors shown below at no charge. The Soffit is standard as White only but available in the 3 optional colors shown below.







Box 131 Stubb Ross Road Lethbridge, AB T4K 17N Ph: 403-328-7731 www.sriregent-northland.ca

Note: materials shown here may change without notice. Colours in this publication may not be accurate. Refer to actual samples for correct colour match.

STANDARD SHINGLES

Cambridge AR - LIMITED LIFETIME ARCHITECTURAL SHINGLES

Cambridge AR shingles are the shingle of choice for homeowners who demand the best in terms of quality, durability and value. Combining an extraordinary shake-like

design with superior protection makes it a time-tested favorite. Cambridge AR shingles are engineered to offer customers more protection and peace of mind with a larger, heavier and more durable shingle. Constructed with two layers of heavyweight fiberglass mat, more asphalt and less fillers, these shingles set the standard by offering a Limited Lifetime Warranty, superior tear strength and resistance to high winds.

- Feature an algae resistant granule
- 15-Year IKO Iron Clad Protection1
- Covered by a Limited Lifetime Warranty1
- Provides up to 110 mph (177 km/h) Limited Wind Warranty₁
- Limited High Wind Warranty Upgrade of 130 mph (210 km/h)_{1,2}









OPTIONAL SHINGLES

















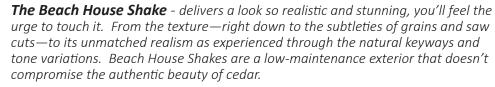
VINYL SHAKES







BEACH HOUSE VINYL SHAKES









FAUX STONE

- Quality Stone is THE most realistic stone panel in the industry
- All pieces are cast from real stone, giving real texture
- QS Panel Lock system provides tight panel fit
- Propietary multi-step coloring system is the final step in making Quality Stone look like the real thing
- Impact resistant high-density polyurethane
- Titanium oxide, abrasion-resistant finish
- Designed for Canadian climates







SHADOW LINE EXTERIOR PACKAGE



The Shadow Line Exterior Package for a front entry features a modern bold look.

The package includes the Shadow Line Low Lite exterior door painted in grey.









This hidden fastener panel comes in two widths with a coverage of either 6¼" or 8¼". Both panels feature a reveal of 1" and are installed with a floating clip system for thermal expansion and contraction.

Forma Plank is ideal for small additions and residential buildings to large scale commercial, retail and multi-family projects.

Paired with our Woodgrain Series finishes, Forma Plank gives the same warmth and aesthetics of wood veneer or woodgrain vinyl siding but will not chip, fade or peel. Looking for a modern look without the wood? Our Forma Plank Wall Panel System is also available in over twenty 24-Gauge colours.



SPECIFICATIONS

Hidden Fastener Panel System

Floating Clip System allows for Thermal Expansion

Coverage: 6-1/4" & 8-1/2"

Panel Reveal: 1"

Panel Length: Up to 26'

24 Gauge

Available in Woodgrain Series Colours

Available in Solid 24 Gauge Colours

Full Set of Trims Available to Complete Any Installation

















This hidden fastener panel comes in two widths with a coverage of either 6¼" or 8¼". Both panels feature a reveal

of 1" and are installed with a floating clip system for thermal expansion and contraction. Forma Plank is ideal for small additions and residential buildings to large scale commercial, retail and multi-family projects.

Paired with our Woodgrain Series finishes, Forma Plank gives the same warmth and aesthetics of wood veneer or woodgrain vinyl siding but will not chip, fade or peel. Looking for a modern look without the wood? Our Forma Plank Wall Panel System is also available in over twenty 24-Gauge colours.

METAL WOOD **GRAIN ACCENT**




















Similar to FC-36 with a Cleaner & Smoother Look

Our I/9 Panel shares many of the same characteristics of our most-popular FC-36 panel, including the 3/4" rib height and 9" spans, but keeps it simple on the ribs and flattens out there the FC-36 features a bell top. This provides a smoother profile for roof and wall applications for a slightly more modern look.



Standard 29 Gauge Colours *Also Available in 26 Gauge



Specifications

Similar to FC-36 with a Cleaner, Smoother Look

Application: Roof/Wall

Slope: 2/12 with Overlap Sealant

Slope: 3/12 without Overlap Sealant

Coverage: 36"

Rib Height: 3/4"

Available in 26 & 29 Gauge in Standard Colours

Also Available in 24 Gauge Standard Colours

Also Available in 22ga Weathering Steel

Cutting charge applies below 48"



METAL ROOFING





FC 36

The Strongest and Most Widely Used 3/4" Panel

With a full 3/4 tall rib designed for maximum rigidity, FC-36 is engineered to strike the ultimate balance between economy and strength. The overlap anti-siphon channel keeps the weather outside, while the 40 year paint guarantee and ultrahigh-tensile substrate keeps the exterior looking great for years to come.


Originally designed for traditional and agricultural buildings, the FC-36 panel is extremely durable and designed to stand the test of time in all climates. This most popular profile is also used in residential roofing, for modern-industrial accents, and on retail and other commercial building designs.



Standard 29 Gauge Colours * Also Available in 26 Gauge



Only Available in 26ga



Specifications

Bell Top Results in Strongest 3/4" Panel

Class 4 Impact Resistance

Overlap Anti-Siphon Channel

Application: Roof/Wall

Slope: 2.5/12 with Overlap Sealant

Slope: 3/12 without Overlap Sealant

Coverage: 36"

Available in 26 & 29 Gauge in Standard Colours

Also Available in 24 Gauge Standard Colours

Cutting charge applies below 48"

(403) 553-3309 | orders@formasteel.ca

FORMASTEEL.CA

Box 131 Stubb Ross Road Lethbridge, AB T4K 17N Ph: 403-328-7731 www.sriregent-northland.ca **Note:** materials shown here may change without notice. Colours in this publication may not be accurate. Refer to actual samples for correct colour match.



Composite Decking

Decking gets an upgrade with an uncapped composite decking board that works better than pressure-treated lumber. When it comes to creating custom artisan decks, no material cuts, rips or bends better while still maintaining its integrity. That's because our Solid Core runs through the entire Vantage deck board to ensure protection without a cap. As a result, there's no need for painting, staining and yearly repairs with Vantage boards, a beautiful decking option that's resistant to moisture, rot and warping.

Versatile. Durable. Dependable.



Solid Core

An impermeable barrier that fights damage from moisture, rot, insects and other harmful elements.



Zero Field Failures

Our products have stood up to the elements for more than 30 years with no structural field failures.



Works Like Real Wood

Cuts and rips with the same tools you'd use to install a customized wooden deck.




Reversible Boards

Reversible boards feature a natural wood-grain texture on both sides, allowing use of either side for easier installation.



Self-healing

Self-healing properties minimize the appearance of wearing and scratching.



Bridle



Cape Cod Gray



